

Vivienne King President & General Manager

British Columbia Rapid Transit Company



Performance

SkyTrain and West Coast Express Q1 2017

	Expo & Millennium	Target	WCE	Target
On Time Performance	95.2%	95.0%	96.9%	97.8%
Percentage of Service Hours Delivered	99.6%	99.5%	99.96%	99.9%
Customer Satisfaction	8.0	8.1	8.0	8.5
Mystery Shopper	95.7%	95.0%	99.3%	97.0%




Focus on Customer Service

Leveraging our Employees & Connections

- Focus groups
- Brainstorming sessions
- Canada Line

"Thank you to the SkyTrain
Attendant that helped me
today. She turned my situation
into such a positive
experience."





One Customer

Aligning departments to focus on "One Customer" ethos













Customer Service

Metrotown Station

- Opened two new elevators
- 100% accessible



Outstanding Customer Service

 Two STAs performed life saving measures on passenger in medical distress



State of Good Repair

Continued focus on state of good repair

- Rail Pads & Running Rail Replacement Project
 - Phase 1: 7,000 rail pads replaced COMPLETED
 - Phase 2: 5,000 linear metres of running rail







State of Good Repair

Continued focus on state of good repair

- Turnout Replacement Project
- Station Painting Project
- Rail Grinding Maintenance

"We live on East 14th between Commercial and Victoria Drive. We have noticed that the train and track noise has decreased substantially. A big thanks!"













HandyDART

- Extended booking window
- New location
- New option for customers with hearing impairments



HandyDART

	YTD May Target	2017 May Actual	2016 May Actual
Denials	628	570	816
Trips			
 HandyDART 	496,692	455,795	470,178
Taxi Supplement	42,736	52,764	51,755
Total	539,428	508,559	521,933
On Time Performance			
(%)	89	88	89

Delivering the 10-Year Vision: Bus service, June 2017

Northeast Sector:

Add short turn trips to meet WCE

- 186 Hampton Park/Panorama/Coquitlam Central Station
- 187 Parkway/Panorama/Coquitlam Central Station

Improve to Frequent Transit Network

160 Port Coquitlam Station/Kootenay Loop

Improve peak headways

- 171 Fremont/Coquitlam Central Station
- 172 Riverside/Coquitlam Central Station
- 173 Cedar/Coquitlam Central Station
- 174 Rocklin/Coquitlam Central Station
- 183 Moody Centre Station/Coquitlam Central Station



Delivering the 10-Year Vision: Bus service, June 2017

Nightbus extended hours

- N8 Downtown/Fraser
- N20 Downtown/Victoria
- N9 Downtown/Lougheed Station/Coquitlam Central Station
- N35 Downtown/SFU

Bus service improvements, June 2017

Seasonal:

Seasonal service level improvements

- 019 Metrotown Station/Stanley Park
- 227 Lynn Valley Centre/Phibbs Exchange
- C52 Seaside/White Rock Centre

Summer season only routes

- 179 Buntzen Lake/Coquitlam Central Station
- C19 Alma/Spanish Banks

Other changes

Improve frequencies all days of week

- 180 Moody Centre Station/Lougheed Station
- 257 Horseshoe Bay Express/Vancouver



Recognition of our commitments


Environment:

Recipient of 2017 RCBC Environmental Award in the Public Sector



Safety:

2016 Recognition of Certification, \$1.2 million incentive rebate





Current fleet (May 31, 2017)

Propulsion	Number
Electric Trolley	262
CNG	145
Hybrid	252
Gasoline	165
Diesel	759
Total	1,583



HandyDART: 309

Current fleet (May 31, 2017)

Туре	Number
60' articulated	259
40'	1,048
Community shuttles	193
Highway coaches	83





Average lifecycle

Shuttle 7 years

Conventional 17 years



Trolley 20 years



Average annual replacement:80 buses

Mid-life overhaul

- Conventional: 8-10 years
- Body, engine, transmission
- Average cost \$80K-\$100K
- New technology warrants review of mid-life program



Deliveries:

- Replacement
- Expansion

Planned deliveries fall 2018/early 2019

	Propulsion	Туре	Quantity
40'	CNG	Replacement	106
	Hybrid	Expansion	94
	Diesel	Replacement	57
	Diesel (highway)	Replacement	23
60'	Hybrid	Expansion	11
	Diesel	Replacement	52

	2017	2018	2019	Change
Diesel	54%	49%	43%	-10%
Electric	19%	18%	18%	-1%
Hybrid	18%	20%	24%	+6%
CNG	9%	12%	16%	+7%

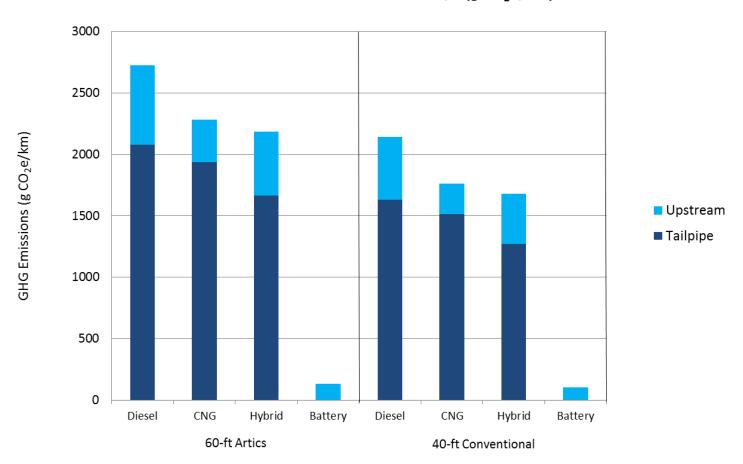
Our future fleet priority: A focus on a lowercarbon strategy

Lower carbon strategy

- TransLink is considered a fuel supplier for CNG because we compress the gas at our transit centres.
- Because CNG is considered a low-carbon fuel, we gain carbon credits for using it. The more CNG we consume, the more carbon credits we will gain.
- We can sell the credits to the diesel and gasoline fuel suppliers in BC.

Lower carbon strategy

TransLink Bus GHG Emissions 25 km/h (g CO₂e/km)



- Tailpipe: created from the combustion of fuel in the vehicles engine
- Upstream: emissions from the production, processing, and transport of fuel.

Reassessment of Order

- RFP still open, soon to close
- November approval of Phase One of 10-Year Vision
- Carbon credits
- Lifecycle lower fuel costs
- Purchase price

Alternate deliveries fall 2018/early 2019

	Propulsion	Туре	Quantity
40'	CNG	Replacement	153
	Hybrid	Expansion	104
	Diesel (highway)	Replacement	23
60'	Hybrid	Expansion	11
	Hybrid	Replacement	52

	2017	2018	2019	Change
Diesel	53%	45%	35%	-18%
Electric	19%	18%	18%	-1%
Hybrid	18%	21%	27%	+9%
CNG	10%	17%	21%	+11%

Trial programs/fleet diversity

Why trial programs?

- Customer satisfaction
- Customer feedback
- Customer amenities
- Innovative technologies



Trial programs/Fleet diversity



Xcelsior battery electric

- Two buses
- 120 mile range



Nova battery electric

- Two buses
- 40 km range

Trial programs/Fleet diversity




Enviro 500 double-decker

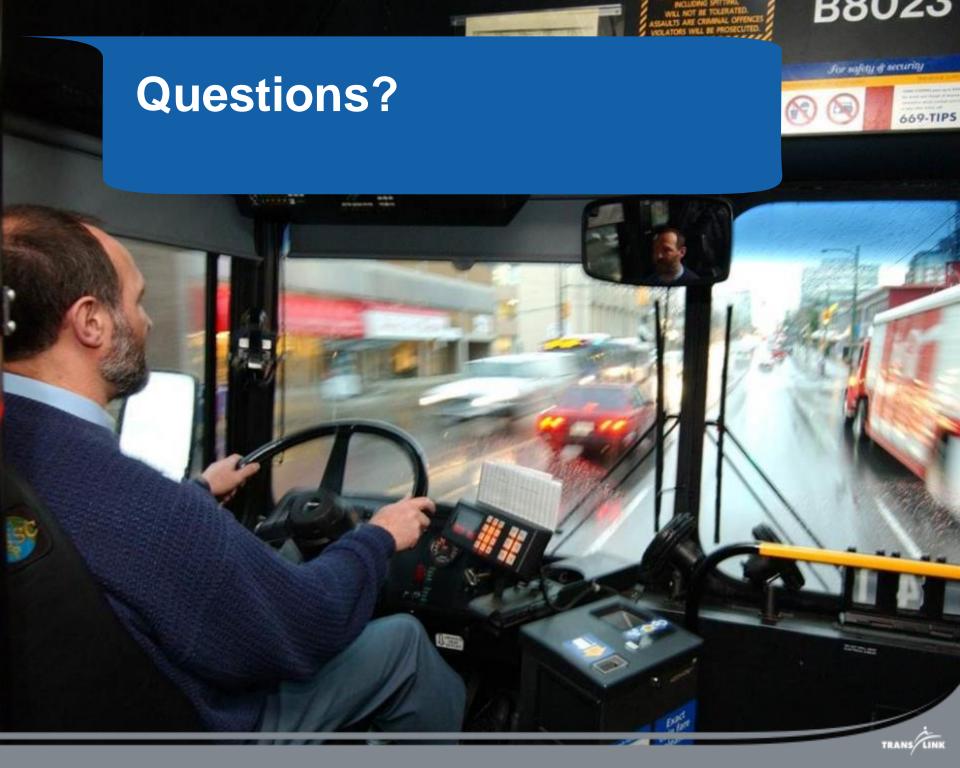
- Two buses
- Seating capacity: 82 (vs 50 for 60' articulated)
 - 50 on upper level
 - 30 on lower level
- Comfortable ride for customers
- Used by BC Transit

Luggage rack trial

Luggage rack

- 620 (Tsawwassen ferry to Bridgeport Exchange)
- Location adjusted based on feedback from operators, maintenance, and customers















TransLink Board Update
June 2017



A Day in the Life...





Helping the Vulnerable



Intranasal Naloxone HCI

Naloxone First Responder Kit

Kit Includes

- (2) 2ml boxes of Naloxone/needless luer-lock syringes
- (2) Mucosal atomization device
- (2) Medium alcohol prep pads
- (2) Nitrile gloves
- (2) Rescue breathing barrier
- (2) Use documentation card
- (2) Educational insert



Distributed by:

Mountainside Medical Equipment PO Box 247, Marcy, NY 13403 1-888-687-4334

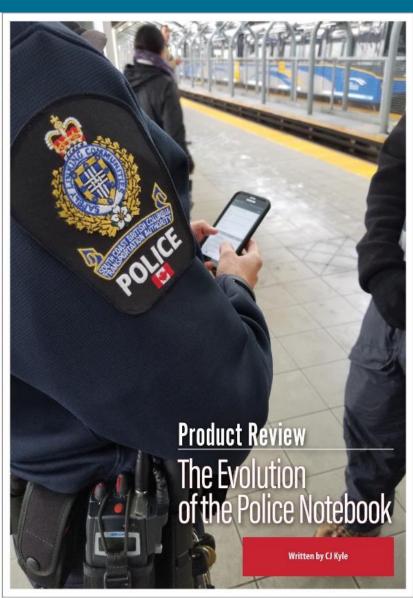
www.mountainside-medical.com

Leveraging Technology



SceneDoc – Pilot Project

- Digital notebook/evidence collection
- Foot patrol friendly
- Real time information sharing
- Enhanced and efficient supervision for front line
- Evaluation by TransLink Audit team



Transit Police & Transit Security Task Force



- Joint Task Force established to oversee initiatives
- Joint training opportunities to be identified
- Intelligence-led complementary deployment
- Coordinated responses during emergencies



Sharing of analytical data where possible



Policing Moving Cities Conference





April 30 to May 2



"POLICING MOVING CITIES"

Urban Public Transit Policing and Security Conference

Transit Policing - The Value Proposition









Moving the Economy

A Regional Goods Movement Strategy for Metro Vancouver

TransLink Board June 23, 2017

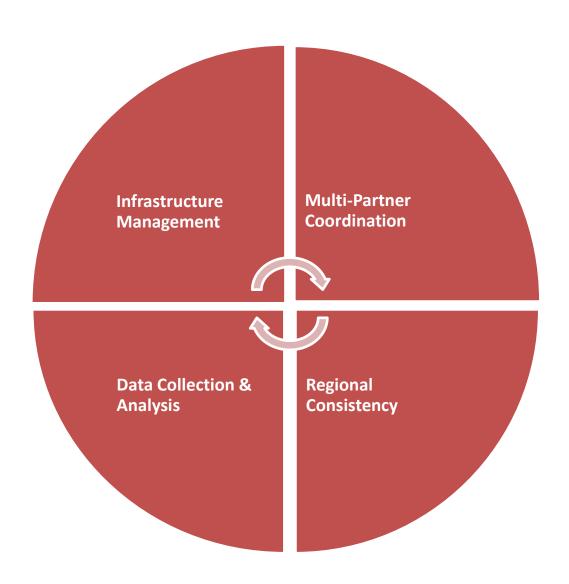
The legislated purpose of TransLink is to provide a regional transportation system that moves

People & Goods

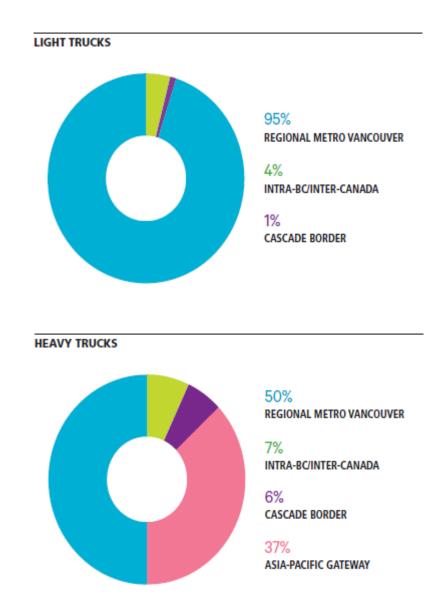




With respect to goods movement, TransLink plays four key functions




The region has lacked a coherent, agreed-upon, multipartner regional strategy for urban freight




We have **collaborated with partners** over the past three years to develop and **agree on** this regional strategy



Some **key challenges** prevent the **private sector** from achieving its full potential



Some **key challenges** relate to the community **livability impacts** of goods movement



VISION

As a region, we maintain our economic competitiveness and global position as a great place to live and do business because we deliver goods and services efficiently and reliably in a way that supports our prosperity and protects the environment, health, safety, and livability of our communities.



GOALS


- More efficient and reliable goods movement
- Cleaner, safer, and quieter goods movement

RGMS STRATEGIES & ACTIONS

- 1.0 INVEST
- 2.0 MANAGE
- 3.0 PARTNER

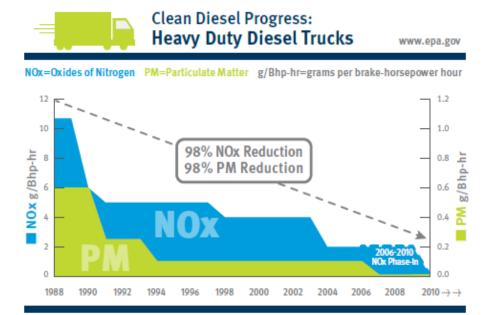
1.0 INVEST Strategically to Maintain & Grow the System

- 1.1 Maintain roads and bridges in good repair
- 1.2 Make strategic investments in the road network
- 1.3 Shift driving trips to walking, cycling and transit



2.0 MANAGE the System to be Efficient & User-Focused


- 2.1 Make travel safer2.2 Make the system
 - easy to navigate
- 2.3 Designate a Regional Truck Route Network
- 2.4 Implement mgmt solutions to improve reliability



- 2.5 Harmonize truck permitting & regulations
- 2.6 Balance intra-regional goods movement with community livability
- 2.7 Support quieter, cleaner, and lower-carbon goods movement
- 2.8 Create a policy and regulatory environment that supports innovation
- 2.9 Support the Port of Vancouver in optimizing container drayage
- 2.10 Price the transportation system more effectively

3.0 PARTNER to Make it Happen

- 3.1 Plan for land use and transport needs of business & industry
- 3.2 Integrate goods movement considerations into community planning and development
- 3.3 Ensure effective coordination through strong partnerships
- 3.4 Collect and share data for monitoring & decision-making



Greater Vancouver Urban Freight Council

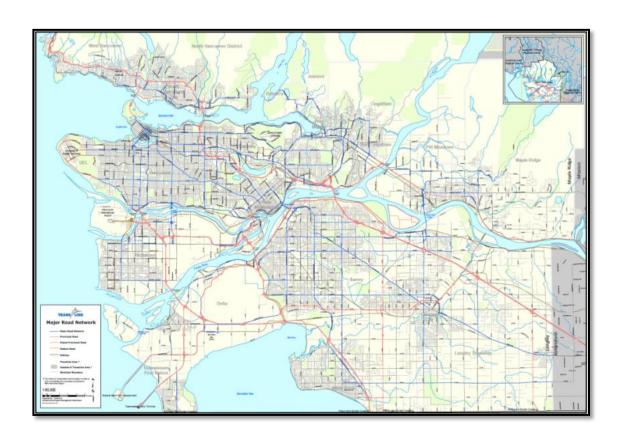


Implementation Priorities

- 1. Price the transportation system more effectively to reduce congestion and improve travel time reliability (Mobility Pricing).
- 2. Develop a Regional Road Network Strategy (RRNS).
- 3. Streamline processes to improve freight efficiency.
- 4. Improve regional road network operations and management.
- 5. Protect the existing supply of accessible industrial land.
- 6. Raise awareness of the value and contribution of goods movement to the economy.

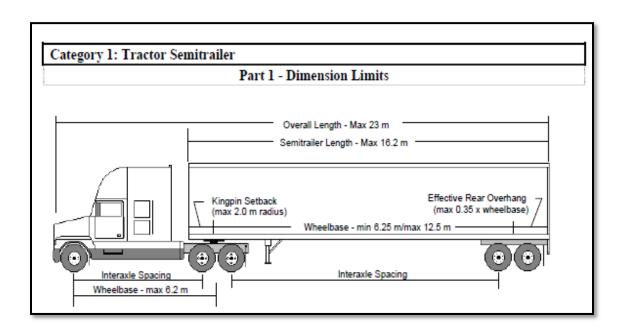
Implementation Priorities

- 1. Price the transportation system more effectively to reduce congestion and improve travel time reliability (Mobility Pricing).
- 2. Develop a Regional Road Network Strategy (RRNS).



Implementation Priorities

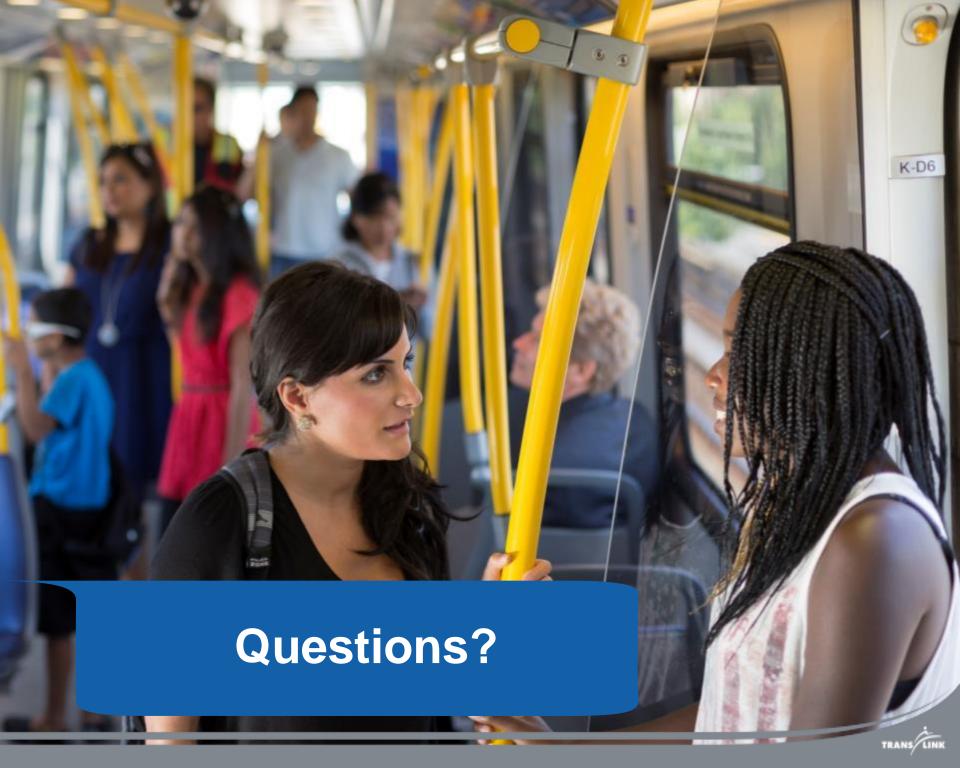
- 1. Price the transportation system more effectively to reduce congestion and improve travel time reliability (Mobility Pricing).
- 2. Develop a Regional Road Network Strategy (RRNS).
- 3. Streamline processes to improve freight efficiency.



Proposed Resolution

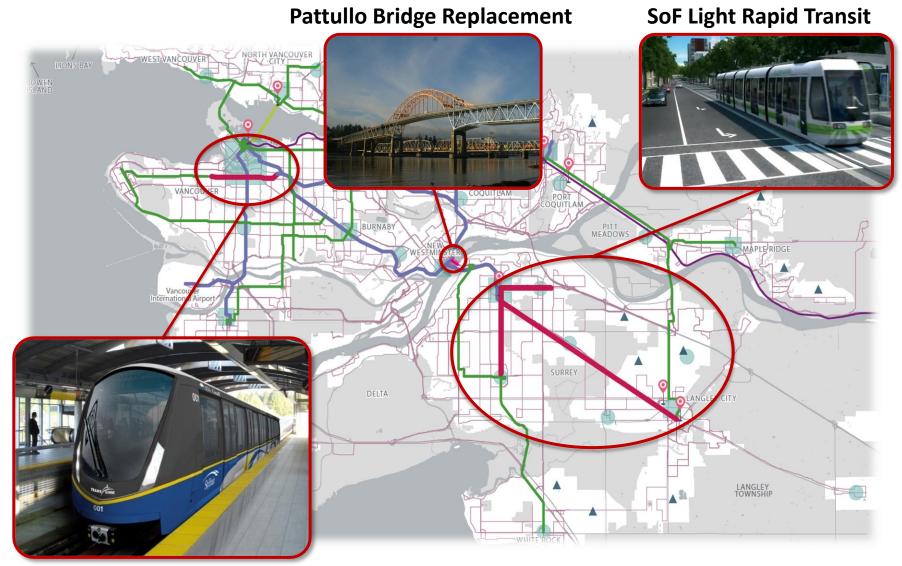
That the TransLink Board of Directors approve and adopt the attached final draft of the Regional Goods Movement Strategy.





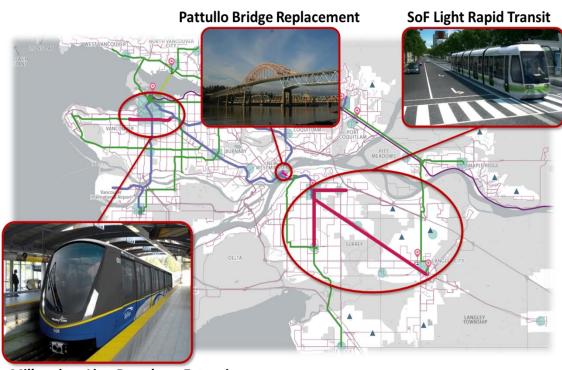


Major Projects: Business Cases & Procurement Readiness



Millennium Line Broadway Extension

Major Projects: Business Cases & Procurement Readiness



Millennium Line Broadway Extension

- Due Diligence
- Business Case
 - Scope / ScheduleBudget
 - Funding
 - Governance
 - Delivery Models
- Investment Plan
- Procurement

Major Projects: Current Round of Public Engagement

Pattullo Bridge Replacement	Millennium Line Broadway Extension	South of Fraser LRT
Open House #1 Mon. June 26, 5-8pm Sapperton Pensioners' Hall	Public Event #1 Sat. June 24, 10am-2pm City of Vancouver Engagement Space	Stakeholder Workshop #1 Tues. June 13, 1–3:30pm City Centre Library
Open House #2 Tues. June 27, 5-8pm Surrey City Hall	Public Event #2 Tues. June 27, 4–7pm City of Vancouver Engagement Space	Stakeholder Workshop #2 Thurs. June 15, 5–7:30pm City Centre Library
Open House #3 TBD late June/early July Musqueam Community Open House Musqueam Indian Band office	Public Event #3 Wed. June 28, 4–7pm City of Vancouver Engagement Space	Open House #1 Sat. June 17, 10am-2pm Surrey Arts Centre
		Open House #2 Thurs. June 22, 3–7pm Surrey City Hall
		Open House #3 Thurs. June 29, 4–8pm People's Church





